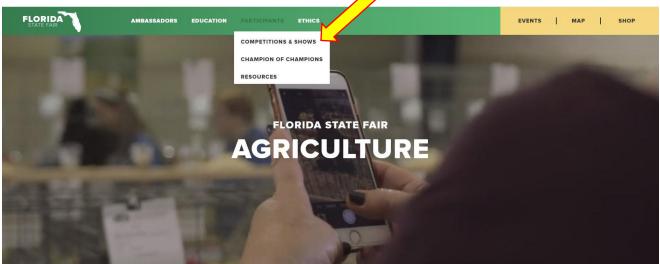
How to Submit an Open Livestock Online Entry

GO TO https://www.floridastatefairAG.com/

SELECT the "Participants" **TAB**

CHOOSE "Competitions & Shows" from the dropdown Ji



FLORIDA STATE FAIR, FEB. 11-22, 2021



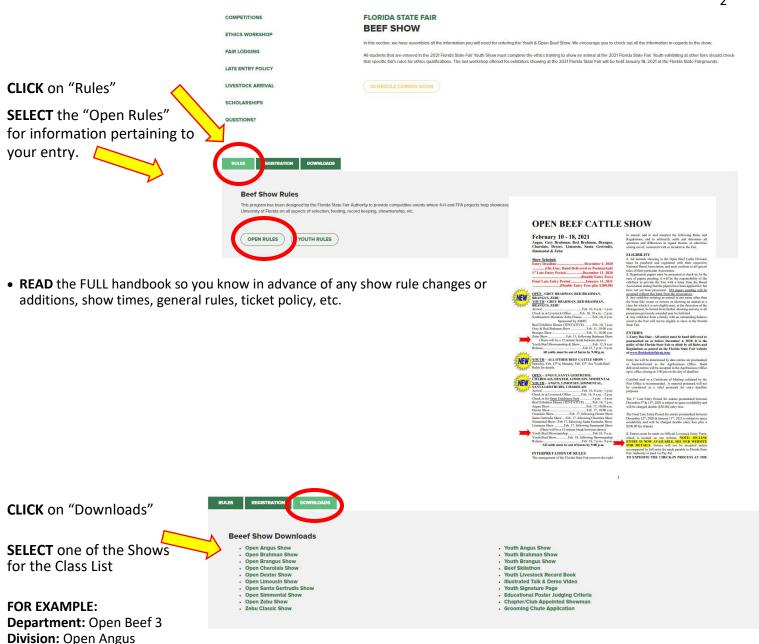


AGRICULTURE COMPETITIONS

Click on the Show you are interested in

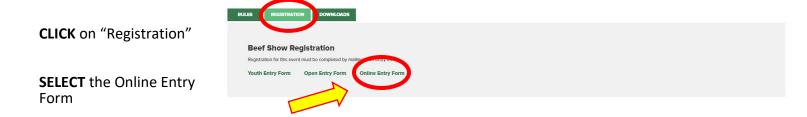






• LOOK AT the Class Listing so you know exactly what class your entry would be entered in. It is suggested printing these pages out so it will make the On-Line Entry Process easier.

Class: 05 – Junior Heifer Calves Calved June 1, 2020 and after



STEP 1 - Launch Online Entry Form on the Agribusiness Website

Once you have read the handbook and know the department, division & class for your entry; you are ready to complete the **Online Entry Form.**

STEP 2 – Read Welcome Page

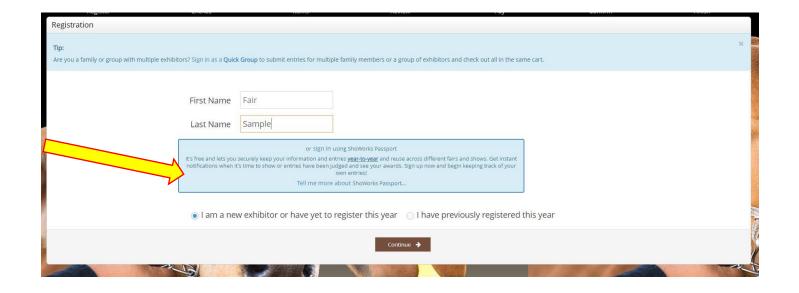
- You will be brought to the online application Welcome Page, with a message from us.
- NOTE: When completing the application be sure to enter your personal information accurately as all communication will use that information.
- NOTE: Please look at the specific show rules for Entry Due Dates!!
- CLICK on the number (1)
 Register button or the Sign In link
 In the upper right corner



STEP 3 – Register

- Select "Exhibitor" from the drop down list
- ENTER your full First and Last Name (case sensitive)
- CHOOSE the button for "I am a new exhibitor"
- CLICK the blue "Continue" button.

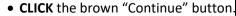
Note: ALL past fair exhibitors will be **REQUIRED** to register as a new exhibitor each year to create a new account.

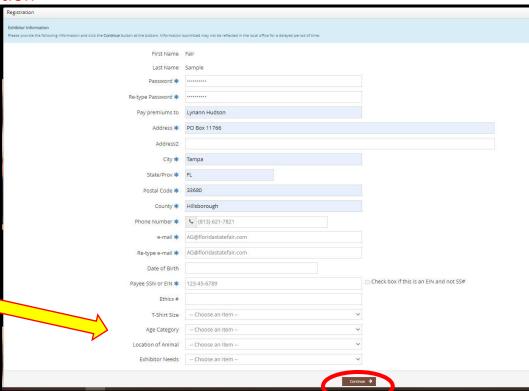


Open Livestock Competitions | Online Entry Form Instructions... continued

STEP 4 – Exhibitor Information

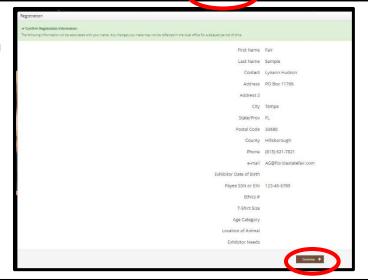
- On Registration Page you will fill in all your Exhibitor Information.
- You will also have to create a password that you want for your account. You will need to remember your password for the future if you need to log back in.
- All required fields are denoted by the blue asterisk.
- Several of these questions are needed for the Youth Shows Only.
 Please Note: if you are showing in both the Open and Youth Shows – fill these questions out during the initial registration process.





STEP 5 – Confirm Registration Information

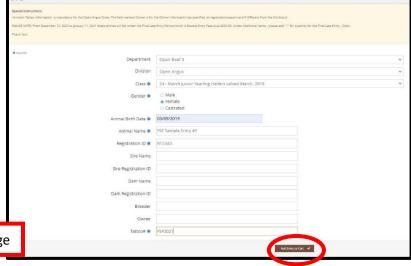
- The Registration Page you will Confirm Registration Information you entered is correct.
- NOTE: If you see any mistakes,
 SELECT the "Back" button in your browser to go to the previous page.
- CLICK the brown "Continue" button.



STEP 6 – Add Entry to Cart

On this screen you will be able to create your entry.

- CHOOSE a Department.
 A Department is the main category that you are competing. (Open Dairy, Open Boer Goat, etc.)
- CHOOSE a Division. (This would be Breed)
- CHOOSE a Class.
- COMPLETE any additional fields that are either mandatory or optional.
- CLICK "Add Entry to Cart" button.



Please look at the **Special Instructions** at the top of the page

STEP 7 – Add More Entries

On this screen you will be able to create additional entry or **SELECT** Continue.

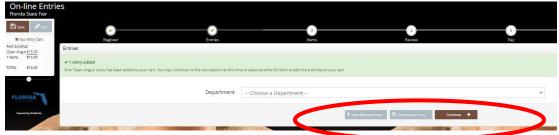
• **CHOOSE** one of three buttons

Add Different Entry: Allows you to add an entry from a new Department & Division, OR Add Similar Entry: Allows you to add an entry same Department & Division.

If you have more entries simply repeat STEP 6.

• CLICK the blue "Continue" button if you are finished

adding entries

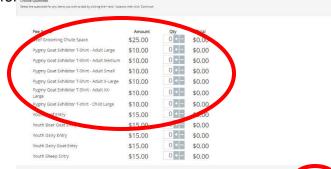


STEP 8 - Additional Items

On this screen you will be able to add items for your specific show

(Open Beef and Open Pygmy Goat Show)

- Select the quantity to add it to the cart.
- CLICK the brown "Continue" button



STEP 9 – Review of Cart

On this screen you will be able to review all your entries and "Check-out."

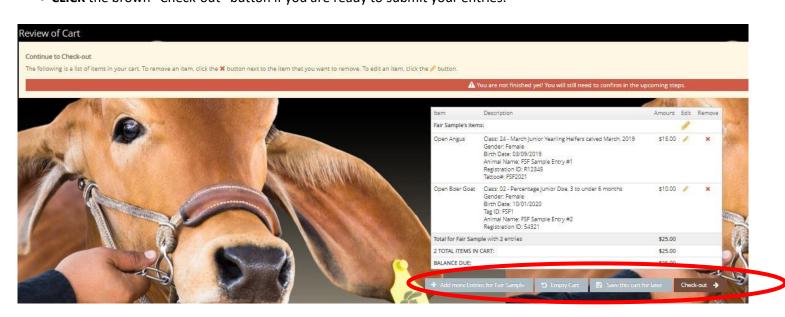


- CHOOSE one of four buttons.
 - Add More Entries: Allows you to add more entries.
 - **Empty Cart:** Allows you to start over.
 - Save the cart for later: Allows you to save your cart so you can return at a later time and continue the

check-out process.

NOTE: Use the pencil icon on the right of each entry to edit an entry or the red x to delete an entry.

• CLICK the brown "Check-out" button if you are ready to submit your entries.



STEP 10 - Payment

On this screen you will be able to choose when you want to pay for your entries.

CHOOSE one of two payment options

Pay Now:

- **SELECT** the Payment Method
- **PROVIDE** Payment Information
- TYPE "YES" in "I agree to above statement"

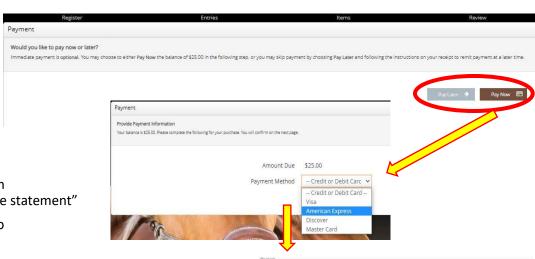
CHOOSE the blue "Submit" button to complete transaction

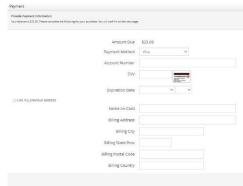
Pay Later: Allows you to pay for your entry by mailing us a check. Will automatically take you to the Confirm Page

- TYPE "YES" in "I agree to above statement"
- **CHOOSE** the blue "Submit" button to complete transaction.
- You will be emailed a receipt with instructions for mailing your check.

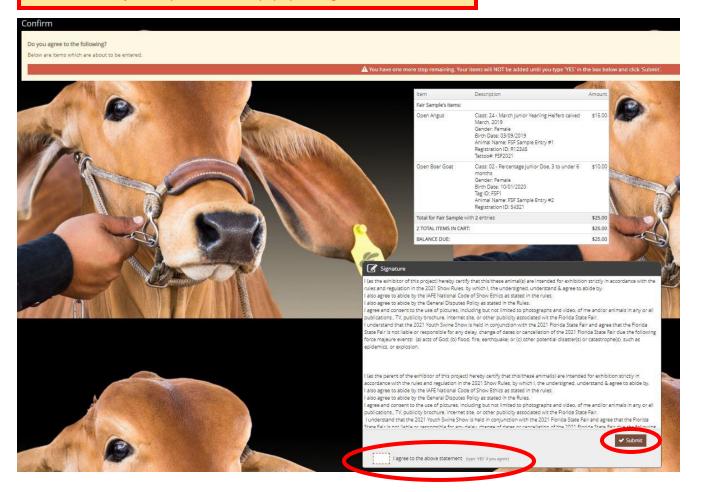
Note:

If you **SELECT "Pay Later"** you **WILL NOT** be able to sign back in and pay online. If **SELECTING "Pay Later"** you will need to pay by mailing a check.

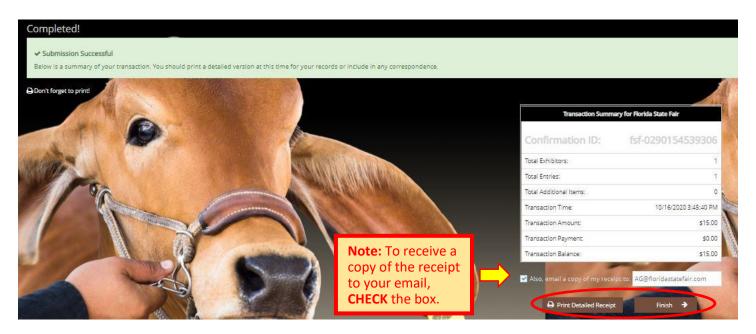








Completed: Submission Successful



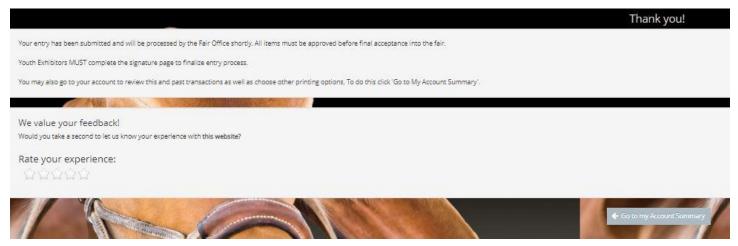
Be sure to print detailed receipt

		Florida State On-line Entries Rece			
ITEM	DESCRIPTION			WEN#	AMOUNT
Open Angus	Gender: Female Birth Date: 3/9/2	2019 SF Sample Entry #1 R12345	rs calved March, 2019	C8209B	\$15. <mark>0</mark> 0
Open Boer Goat	Class Description Gender: Female Birth Date: 10/1 Tag ID: FSF1	/2020 SF Sample Entry #2	under 6 months	22A7BB	\$10.00
Contact: Lynann Address: PO Box City: Tampa State/Prov: FL Postal Code: 33/ County: Hillsborn Phone: (813) 62 e-mail: AG@flori SSN/EIN (protect	x 11766 880 ough 1-7821				
TOTAL:		\$25.00		SVIVISIONS	XIII OO
PAYMENTS		\$0.00		回源	
THE PERSON NAMED IN CO.	UE	\$25.00	\$25.00 FLORIDA	488	3.0
BALANCE D			L POSCIDIA	2006.05	450
	T 199	Fair Sample		46.00	
BALANCE D	NAME:	Fair Sample fsf-0290154205585	Secretary Control	高級	9
BALANCE D EXHIBITOR	NAME: TION ID:	120	senore	首额	28.
BALANCE D EXHIBITOR CONFIRMAT TRANSACTI Mandatory Disc Florida State Fa Number (TIN) fr FSFA for the prequired by law	NAME: TION ID: ION TIME: losure of Social S air Authority (FSFA rom every person ocessing of paym FSFA will not dis	fsf-0290154205585	bers (SSN) or Taxpay SSN or TIN are maint ederal and State agen- our consent to anyone	er Identification ained and us bies on forms outside FSF	on ed by
BALANCE D EXHIBITOR CONFIRMAT TRANSACTI Mandatory Disc Florida State Fa Number (TIN) fr FSFA for the por required by law.	NAME: TION ID: ION TIME: losure of Social S air Authority (FSFA rom every person ocessing of paym FSFA will not dis	fsf-029015420585 10/16/2020 3:42:05 PM ecurity Number or Federal ID N i) to obtain Social Security Num to whom compensation is paid entous, and are reported to Fi close any SSN or TIN without y	nbers (SSN) or Taxpay SSN or TIN are maint dederal and State agen- our consent to anyone in denial of compensati	er Identification ained and us bies on forms outside FSF	on ed by
BALANCE D EXHIBITOR CONFIRMAT TRANSACTI Mandatory Disc Florida State Fa Number (TIN) fr FSFA for the pur required by law.	NAME: FION ID: ION TIME: losure of Social S air Authority (FSFA om every person coessing of paym FSFA will not dis y law. Failure to pr	fsf-0290154205585 10/16/2020 3:42:05 PM ecurity Number or Federal ID N) to obtain Social Security Num to whom compensation is paid. ents due, and are reported to Fi close any SSN or TIN without y ovide a SSN or TIN will result in	nbers (SSN) or Taxpay SSN or TIN are maint dederal and State agen- our consent to anyone in denial of compensati	er Identification ained and us bies on forms outside FSF	on ed by
BALANCE D EXHIBITOR CONFIRMA' TRANSACTI Mandatory Disc Florida State Fa Number (TIN) fi FSFA for the pri required by law, as mandated by	NAME: FION ID: ION TIME: losure of Social S air Authority (FSFA om every person coessing of paym FSFA will not dis y law. Failure to pr	fsf-0290154205585 10/16/2020 3:42:05 PM ecurity Number or Federal ID N) to obtain Social Security Num to whom compensation is paid. ents due, and are reported to Fi close any SSN or TIN without y ovide a SSN or TIN will result in	nbers (SSN) or Taxpay SSN or TIN are maint dederal and State agen- our consent to anyone in denial of compensati	er Identification ained and us bies on forms outside FSF	on ed by A except
BALANCE DEXHIBITOR CONFIRMAT TRANSACTI Mandatory Disc Florida State Fa Number (TIN) fr FSFA for the pr required by law as mandated by	NAME: FION ID: ION TIME: Iosure of Social S air Authority (FSFA om every person Dessing of paym FSFA will not dis y law. Failure to pr	fsf-0290154205585 10/16/2020 3:42:05 PM ecurity Number or Federal ID N) to obtain Social Security Num to whom compensation is paid. ents due, and are reported to Fi close any SSN or TIN without y ovide a SSN or TIN will result in	nbers (SSN) or Taxpay SSN or TIN are maint dederal and State agen- our consent to anyone in denial of compensati	er Identification ained and us cles on forms outside FSF	on ed by A except \$25.00

Open Livestock Competitions | Online Entry Form Instructions... continued

STEP 11 - Finish

- CHOOSE the brown "Finish" button on the Completed Page
- You will land on the "Thank you! Page"
- Feel free to provide feedback and rate your experience



STEP 11 – Email receipt

- You will be emailed a receipt
- If you wanted to pay later or have a balance due please see instructions for mailing your check to the Florida State Fair.

Below is your receipt. Please print and retain this for your records.

If you are mailing your Open or Youth Livestock payment to the Rorida State Fair, you must include a copy of this receipt in the envelope. Youth Exhibitors MLST complete the Signature Page to finalize entry process.

If you have any questions, please contact the Agribusiness Office at (813) 621-7821.

